

## Content

- PwC Surveys General Information
- Top managers' remuneration: Russian companies
- Long-term incentive plans
- 2008 Trends
- · Current situation in the market
- PricewaterhouseCoopers services and contacts

## PwC Surveys – General Information

### **Annual Surveys**

#### Autumn 2008

# Russian Top Management Compensation Survey

# Financial Sector Compensation Survey

# General Industry Compensation Survey

# Global financial instability Survey

- 14% energy;
  - 12% mining;
  - 10% managing
  - companies;
  - 7% engineering;
  - 6% metallurgy;
  - 5% telecommunications:
  - FMCG, chemical and
  - others
- 6 job levels / 109 functions / 288 managers jobs
- 7 federal districts and 14 constituent territory of the federation – data on affiliates

- → 53% foreign-owned companies;
  - 38% Russian-owned companies;
  - 9% mixed ownership
- 30 job families and 291 jobs in Moscow
  - 18 job families and 78 jobs in Russian regions
- 48 Russian cities (in addition to Moscow)

- 64% Russian companies;
  - 32% international companies;
  - 4% mixed ownership
- 26% trade and distribution;
  - 14% consumer goods;
  - 10% telecommunications;
  - 10% manufacturing;
  - 8% construction and development;
  - 8% automotive;
  - pharmaceuticals, utilities, chemicals and others.
- 9 job families and 109 jobs imn Moscow
  - 7 federal districts and 74 Russian cities

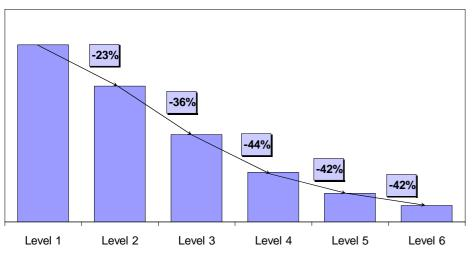
is at the stage of enrolment and completing questionnaires

- large Russian companies financial institutions foreign companies operating in Russia
- initial findings will be provided by the end of November 2008

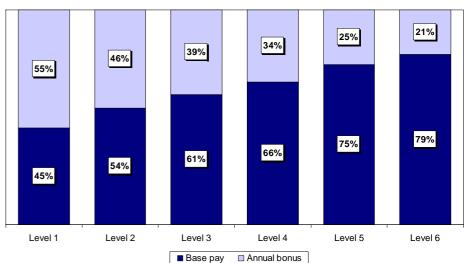


## Top managers' remuneration: Russian companies

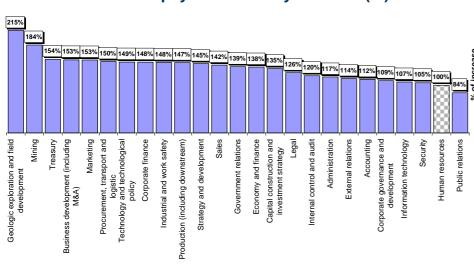




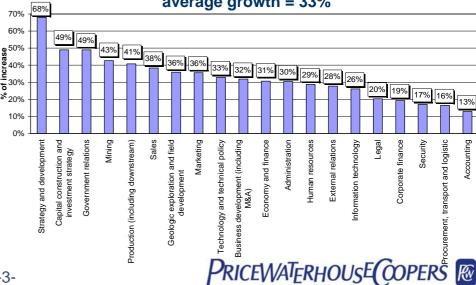
### Actual compensation mix by job level (%)











# Long-term incentive plans

	Major Russian companies		Financial companies and banks (executives and top-managers)
Key parameters			
	Executives	Top-managers	(excoditives and top managers)
% of companies	35% - provide LTIPs, 24% - plan to introduce LTIPs next year	33% - provide LTIPs, 24% - plan to introduce LTIPs next year	27% - provide LTIPs, 4% - plan to introduce LTIPs next year
types	38% - phantom option / appreciation rights 38% - performance units 13% - stock option	35% - performance units 29% - phantom option / appreciation rights 24% - stock option	48% - stock option 38% - phantom option / appreciation rights 33% -restricted stock
price for which shares are provided	50% - market price with a discount 33% - token price / free 17% - market price		54% - market price with a discount 38% - token price / free 31% - market price
average number of participants (1 June 2008)	2 employees	7 employees	11 employees
typical structure	64% - several cycles (on annual basis) 36% - one cycle vesting period - 3 years		86% - several cycles (on annual basis) 14% - one cycle vesting period - 3 years



## 2008 Trends

# Major Russian companies (47 participants)

# Financial companies and banks (80 participants)

### Base pay

- Tremendous spread (up to 20 times) between base salaries in different companies
- This year 26% of participants introduced 0% increase for executives (11% of participants for top-managers)
- This year average growth of base salary for Board members is less than last year (7% against 12%)
- Russian banks pays for Board members on average
   10% more than foreign banks

# Annual incentives

- High bonuses for top positions (on average 120% for executives, 85% for top-managers)
- Bonuses amounts are now more depend on KPIs than calculated on discretionary basis
- Annual bonuses paid for 2007 results declined compared to those paid for 2006 results what resulted in 24% decrease of total compensation

# Long-term incentives

- LTIPs become more popular among companies (in 2008 3 more Russian companies and 3 financial institutions implemented plans for certain groups of top-managers)
- Only a few companies have already made payments on LTIPs so there is lack of valid information on actual amount of this element in top-managers' total compensation package

### Benefits

- Status benefits (mobile phones up to 100% participants, cars with personal driver up to 90% and 75% participants, life insurance up to 50% and 40% participants, additional days for annual leave 46% and 36% participants among major Russian companies and financial institutions respectively)
- Private pension / saving plans are still not so popular as abroad (26% participants among major Russian companies and 18% participants among financial institutions, mostly defined-contribution scheme).

### Current situation in the market

#### Based on approximately 30% of questionnaires received the following intermediate results could be observed:

- Up to 85% of respondents plan or have already implemented a range of measures for minimization of the negative influence of the global financial instability on the company, including reducing / freezing of corporate events costs (74%), L&D costs (67%), total remuneration costs (63%), recruitment costs (63%), travel costs (56%), other modification of the HR policies (44%).
- 26% of respondents plan to reduce staff headcount (5-30%), 67% all of them plan to dismiss the particular % of the employees of each department at the agreement of parties or based on headcount reduction in accordance with the labor legislation
- 30% of respondents as a formal mean for dismissal use termination of employment at the agreement of parties, 22% headcount reduction in accordance with the labour legislation
- 63% of respondents froze or plan to freeze recruitment
- 37% of respondents plan 0%-increase of base salary, 11% plan to decrease salaries
- 37% of respondents plan to freeze / decrease annual incentives budget
- None of respondents do not plan to modify LTIPs

## PricewaterhouseCoopers services and contacts

### **Remuneration design**

- Remuneration strategy design and development
- Development of compensation packages for executive and non-executive directors
- Job evaluation and grading
- Base pay structure design
- Development of short-term incentive programs
- Long-term incentive program design
- Annual surveys
- Industry / region specific surveys
- Customized surveys

#### **HR Management**

- HR strategy
- HR audit
- HR processes analysis and improvement
- Design of performance management system
- Performance appraisal system
- Employee satisfaction surveys
- HR Due Diligence
- Post-deal integration
- Customised HR benchmarking

Stephen Quick, Director stephen.quick@ru.pwc.com, (495) 967-6040 Olga Shestakova, Manager olga.shestakova@ru.pwc.com, (495) 223-5119 Maxim Kolesov, Manager

maxim.kolesov@ru.pwc.com, (495) 232-5462

### For all questions regarding PwC Surveys, please contact

Russian Top Management Survey
Anna Kozlova
anna.a.kozlova@ru.pwc.com
(495) 967-6000
(ext. 6700)



### **Financial Sector Compensation Survey**

Ksenia Denissova <u>ksenia.denissova@ru.pwc.com</u> (495) 967-6000 (ext. 2432)



### General industry Compensation Survey

Vera Bogatykh
vera.bogatykh@ru.pwc.com
(495) 967-6000
(ext. 6591)



#### Global financial instability Survey

Anna Kozlova Ksenia Denissova Vera Bogatykh



