




OUTBOUND SERVICES IN RUSSIA

Immigration | Relocation | Moving

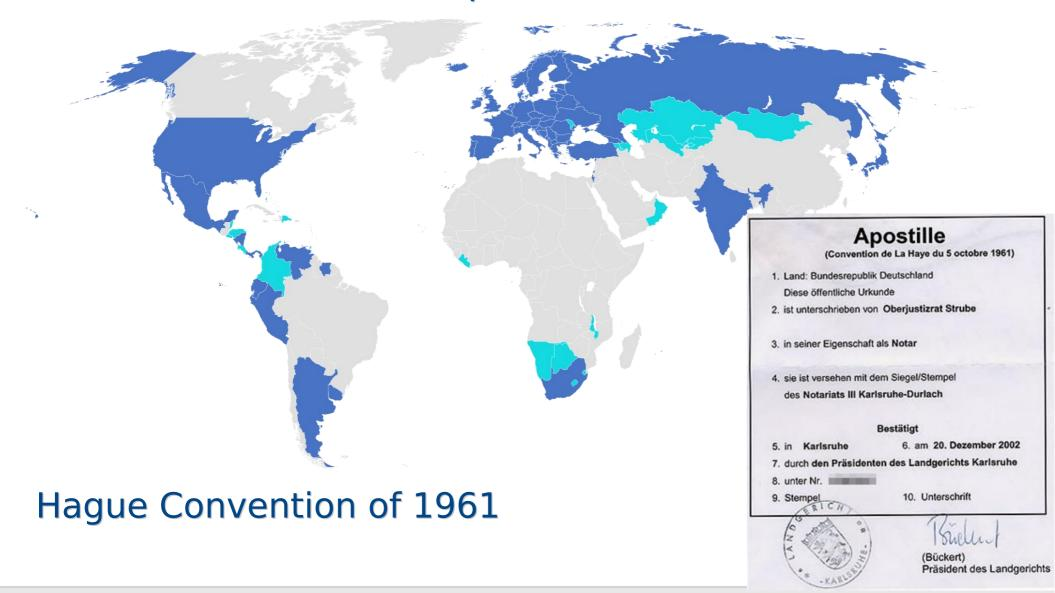








Apostille





Consular Legalization

<u>1st Stage</u>: Notarized Translation











4th Stage: Legalization in the Embassy





Challenge: Legalization for use in Spain

Procurement and Apostille of more that 100 personal documents

Some of documents were issued in other cites/regions/countries

Short time frame









RELOCATION SERVICE:

DEPARTURE







INITIATION



AGREE ON PRE-INSPECTION



PRACTICAL ADVISES ON REPAIRS














NEGOTIATIONS, CLAIMS REDUCING



CHALLANGE: Remote control was lost









Challange: Dents on the



Was estimated 64 000 rub



Negotiated bill 12 000 rub





DEPARTURE

PROCESS IN MOVING





Main steps in moving process:

- process:
 Contact moving company for a survey 1 month before the move.
- Inform the surveyor about everything that should be moved
- In case the goods were previously imported under Temporary Import Obligation they should be exported
- Surveyor estimates the move and prepares the price
- On the day of the move client should be present to confirm what should be packed.






Pet's Transportation

Documents required:

- Pet passport / vaccination
- Local vet certificate
- International health







Samples of possible difficulties with import of pets to other countries

UAE

















CHALLANGE: Export of a dog from Russia to Johannesburg

Blood tests required:


Brucella canis

Trypanosoma evansi

Babesia gibsoni

Dirofilaria immitis

Leishmania







Questions

making relocation easier